340

BYD DOLPHIN

ELEVATE ATTRACTION






Crystal LED Combination Headlights



LED Taillight



e-Platform 3.0



BYD Blade Battery

SALES CONSULTANT - JUNIUS - 0812 8686 4825



SPECIFICATION


Item	Dynamic Standard Range	Premium Extended Rang
Dimensions		
Overall Length (mm)	429	90
Overall Width (mm)	17	70
Overall Height (mm)	15	70
Wheel Track - Front / Rear (mm)	1530 /	1530
Wheelbase (mm)	27	
Ground Clearance (mm)	13	
Powertrain		
	Dormanant Magnet	Synohronous Motor
Motor Type		Synchronous Motor
Drivetrain	Front-who	
Maximum Power (kW)	70	150
Maximum Torque (N·m)	180	310
Performance		
Acceleration 0-100km/h (s)	12,3	7,0
Driving Range: NEDC (km)	410	490
Seating Capacity	5	5
Battery Type	BYD Blade Battery	BYD Blade Battery
Battery Capacity (kWh)	44,9	60,48
Chassis	11,0	00,10
Front Suspension	MacPherson Strut	MacPherson Strut
Rear Suspension	Torsion Beam	Multi-link
Front Brake	Ventilated Disc	Ventilated Disc
Rear Brake	Disc	Disc
Wheel Type	Alloy	Alloy
Tyre Size	195/60 R16	205/50 R17
New Energy		
Portable Charging Cable (Mode 2)	•	•
AC Charging Port - Type 2	•	•
DC Charging Port - CCS 2 Standard Range (60kW)	•	
DC Charging Port - CCS 2 Extended Range (80kW)	_	•
V2L Function	•	•
	•	<u>-</u>
V2L Discharge Adapter	_	•
7kW Wall-mounted Charger	_	•
Regenerative Braking	•	•
Safety and Security	,	
Front Airbags - Driver & Front Passenger	•	•
Side Airbags - Driver & Front Passenger	•	•
Side Curtain Airbags - Front & Rear	•	•
Dual Stage Pretensioner on Front Seat Belts	_	•
Pretensioner on Front Seat Belts	•	_
Pretensioner on Rear Seat Belts	•	•
Seat Belt Reminder - Front & Rear	•	•
Tyre Pressure Monitoring System (TPMS)	•	•
ISOFIX Child Restraint Anchorage Points	•	•
(Outer Rear Seats)		
Intelligent Power Brake System	•	•
Anti-lock Braking System (ABS)	•	•
Electric Parking Brake System (EPB)	•	•
Electronic Stability Control (ESC)	•	•
Traction Control System (TCS)	•	•
Electronic Brake Force Distribution (EBD)	•	•
Door Open Warning (DOW)	•	•
360° View Monitor	•	•
Front 2 Radars	-	
	•	•
Rear 3 Radars	•	•
Auto Hold	•	•
Cruise Control System (CCS)	_	_
Adaptive Cruise Control (ACC)	•	•
Automatic Emergency Braking System (AEB)	•	•
Lane Departure Warning (LDW)	•	•
Lane Keeping Support (LKS)	•	•
Predictive Collision Warning (PCW)	•	•
		-
	•	•
Rear Collision Warning (RCW)		
Rear Collision Warning (RCW) Blind Spot Detection (BSD)	•	•
Rear Collision Warning (RCW) Blind Spot Detection (BSD) Rear Cross Traffic Alert (RCTA)	•	•
Rear Collision Warning (RCW) Blind Spot Detection (BSD) Rear Cross Traffic Alert (RCTA) Rear Cross Traffic Brake (RCTB)		
Rear Collision Warning (RCW) Blind Spot Detection (BSD) Rear Cross Traffic Alert (RCTA) Rear Cross Traffic Brake (RCTB) Lane Departure Prevention (LDP)	•	•
Rear Collision Warning (RCW) Blind Spot Detection (BSD) Rear Cross Traffic Alert (RCTA) Rear Cross Traffic Brake (RCTB) Lane Departure Prevention (LDP) Emergency Lane Keeping Assist (ELKA)	•	•

•	•	EXTERIOR & INTERIOR COL	
•	•		
•	•	Premium Extended Range	
•	•		
•	•	Surf Blue Black	
•	•		
•	•		
•	•		

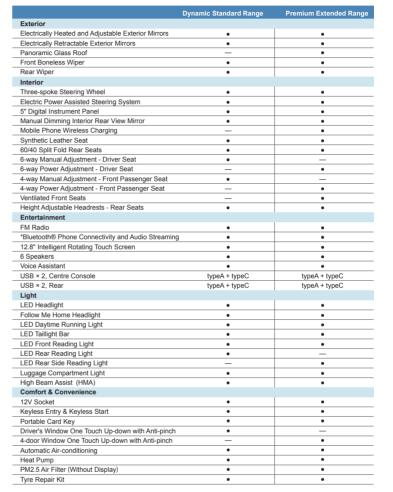
DIMENSIONS











Specification & features may vary from actual vehicle being sold. Changes in colours and equipments are subjects to change without prior notice.

- *Note

 The real range is influenced by many factors such as individual driving style, load, traffic etc. The declared range is estimated for reference only.

 Bluetooth® is a registered trademark of Bluetooth SIG, Inc. Compatibility and functionality varies depending on device.

 Colours depicted are a guide only and may vary from actual colours due to the printing.

 Driving assist system are not a substitute for the driver's responsibility of the vehicle.

 BYD reserves the right to vary vehicle specifications and standard features from those detailed in this brochure.

LOURS

